# **PROFESSIONAL WASHERS AND DRYERS** for kindergartens







#### Professional washer Giant C MAX

Professional dryer **Giant C PRO** 

**Professional washer** Titan Max



#### CAPACITY

QUICK PROGRAMS TOTAL POWER 3,6 kW DRUM VOLUME 103 It



QUICK PROGRAMS TOTAL POWER 5,4 kW DRUM VOLUME 207 It

#### CAPACITY



QUICK PROGRAMS TOTAL POWER 3,8 kW DRUM VOLUME 147 It

# **PRODUCT RANGE**



#### Professional dryer Titan C Light



#### CAPACITY



QUICK PROGRAMS TOTAL POWER 5,4 KW DRUM VOLUME 254 lt




#### HYGENIC WASHING MACHINES AND DRYERS WITH OZONE GENERATOR



- Converts cold water into an ecological disinfectant
- Ozone-enriched water disinfects, eliminates bacteria and neutralizes viruses, even in a cold water washing program

#### Automatic dosing kit **BW HYB-3P**



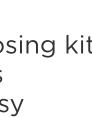
- Automatic dosing kit with 3 pumps
- Quick and easy installation
- Dosage time adjustment from 1s to 20s















# DURABILITY



LG professional devices give you superior durability and reliability thanks to **LG Inverter Direct DriveTM** technology.

#### **EFFICIENCY**



LG professional washing machines are **ENERGY STAR** classified with the lowest water and electricity consumption compared to competing appliances of the same category.



LG professional dryers can be installed on top of a washer or a dryer.

Simple installation on an existing network - appliances have a 220 V connection.

spaces – The washing machines have a drainage pumps so they can be connected to existing installations.

## FLEXIBLE **INSTALLATION**



#### The machines are adaptable to

### **MONITORING & EASY SERVICE**



**LG App** makes it easier than ever to do the laundry remotely.

Monitor your operations remotely with the **LG** management Web. You can get real-time status updates and diagnose problems remotely.





### **HYGIENIC PROGRAMS AND FUNCTIONS**


# Delicates

**Pre Clean** - quick, 3-minute Clean Tub Cycle to ensure the tub is sanitized and clean before they start their laundry.

**Hygiene program** – a customized program ensures complete disinfection and the best washing performance.

**Intensive Tub Clean** - sanitizes the tub by using the powerful wave force of water to get any residue off the tub surface, leaving the washer squeaky clean.

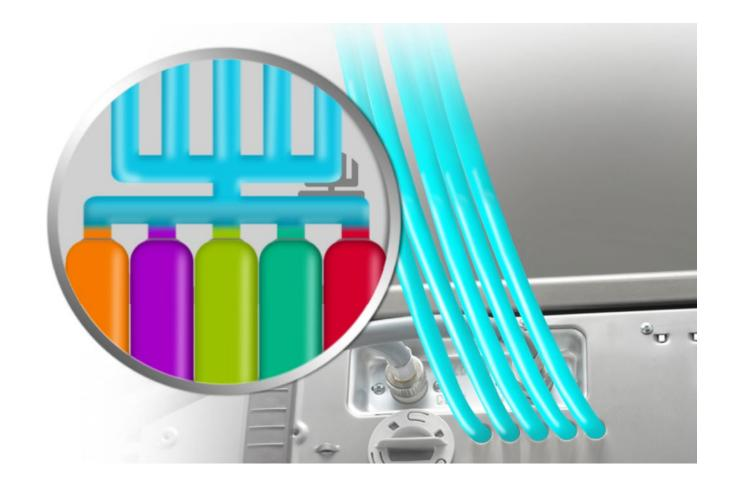
# **CUSTOMIZABLE PROGRAMS**



#### Users can set up 20 of their programs

to optimize the washing process. Setting the temperature, water level, program duration and spin speed ensures economical and gentle washing of protective clothing.

# **AUTO DOSING** SYSTEM



use in an automatic dosing system we can offer you: • superior dosing pumps

 specially designed detergents for laundrettes.

## **USER-FRIENDLY APPLIANCES**

The simple **intuitive interface** of LG professional devices makes it easy for users to quickly select different functions and programs.

LG professional devices are adapted for

Beside devices, as a complete solution,

#### **SPECIALLY DESIGNED DETERGENTS FOR** LAUNDRETTES



With LG professional appliances, we recommend **high-quality detergents** that are especially suitable for laundry.

Liquid detergents can be dosed automatically and adapted for fast washing cycles and low temperature programs.

Thanks to their hygienic properties, in addition to LG hygienic devices, they provide complete safety and cleanliness of the laundry.



# Why to choose LG professional devices?





Quality of technical support